

Client: Project: Type: Quantity:

## CONSTRUCTION

22-gauge metal frame, 95% reflective white polyester powder coat bonded to phosphate-free multi-stage pretreated metal. All parts painted after fabrication to facilitate installation, increase efficiency and inhibit corrosion. All corners are rounded for safe handling. Multiple wiring entrances on driver enclosure for easy access. Integral T-bar clips for installation into T-grid ceilings.

#### **OPTICS**

Backlit design provides exceptional lighting distribution. Frosted polycarbonate lens offers edge to edge smooth illumination for maximum visual comfort.

#### **ELECTRICAL**

Long-life LEDs, coupled with a high-efficiency driver, provide superior illumination for extended service life. Greater than 70% LED lumen maintenance at 60,000 hours (L70>60,000).

80 CRI Selectable lumen and CCT technology allows easy field-adjustable capability, luminaire ships with maximum output and 4000K CCT setting. All CCTs are within 3 MacAdam ellipses.

Driver operates at 120-277V input, 0-10V dimmable driver, down to 10%.

#### SENSORS (OPTIONAL)

SENSOR-BLE-7 Integral Microwave Bluetooth Wireless Motion/on/off/dimming/ photosensing.

SENSOR-ANT-7 Integral Microwave Motion/on/off/dimming/photosensing. CONTROL-LVFA AVI-ON Bluetooth Mesh Controller.

#### MOUNTING

Designed to accommodate lay-in ceilings, Slot T, and T-bar suspension system for 5/8" and 3/8" width.

Built-in earthquake clips come standard.

Surface/cable mount applications, use surface/cable kit accessories.

Plaster or sheetrock installations, select flange kit.

### STANDARD FINISH

Matte White finish.

#### CERTIFICATION

Damp location label standard.

Meets Buy America Act requirements.

All luminaires are built to UL1598 standards and bear appropriate cULus labels. For Emergency application, equipment with UL924 certified battery packs.

DLC® Premium (DesignLights Consortium Qualified).

### WARRANTY

5 year warranty, see Limited Warranty for additional information.



TRMA-G2-4

#### SHIPPING DATA

Product Measurement Weight TRMA-G2-2 (2-pack) 25"L x 26"W x 3"H 15.5 lb TRMA-G2-4 (2-pack) 50"L x 26"W x 3"H 32 lb

















ORDER INFORMATION EXAMPLE: TRMA G2 2 WH UD

Fixture Series Model Finish Input

TRMA WH UD

Mounting

Accessories Options

A SERIES

TRMA Selectable Lumen and CCT LED Metal Troffer

B MODEL

Code Size Power CCT

**2-G2** 2x2 25W / 30W / 35W 3000K / 3500K / 4000K / 5000K **4-G2** 2x4 25W / 30W / 35W / 40W / 50W 3000K / 3500K / 4000K / 5000K

C FINISH

WH White

D INPUT

**UD** 120-277V, 0-10V Dimming

G MOUNTING

blank Standard lay-in

MOUNT-LP-22-FGK2x2 Flange Kit (Plaster, Sheetrock or Drywall)MOUNT-LP-24-FGK2x4 Flange Kit (Plaster, Sheetrock or Drywall)

MOUNT-LP-22-SMK2" Tall 2x2 Surface Mount KitMOUNT-LP-24-SMK2" Tall 2x4 Surface Mount Kit

H ACCESSORIES/OPTIONS

AIA Assembled in America, compliant with BAA (COTS)

**90CRI** 90CRI

SENSOR-BLE-7\* Integral Microwave Bluetooth Wireless Bi-Level Motion Sensor (ALS Control Mobile App)

SENSOR-ANT-7\* Integral Microwave Bi-Level Motion Sensor
CONTROL-LVFA\* AVI-ON Bluetooth Mesh Control System

REMOTE-RC100 Handheld Remote Commissioning Tool for SENSOR-ANT (1 per job)

 EMB-H08170\*
 External EMB 8W

 EMB-H18170\*
 External EMB 18W

 EMB-H40170\*
 External EMB 40W

 -C
 6-Foot Flex

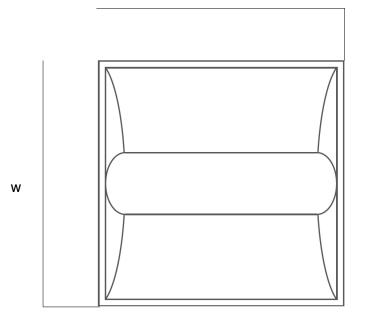
\*see page 5 for sensor and emb spec



## **DIMENSIONS**

Model	L	W	D
TRMA-G2-2	23.74" (603mm)	23.74" (603mm)	1.80" (45mm)
TRMA-G2-4	47.76" (1213mm)	23.74" (603mm)	1.80" (45mm)

L







## PERFORMANCE DATA

SYSTEM WATTS	SIZE	VOLTAGE	LUMEN	LPW	QTY ON PALLET
25W	2x2	120-277V	3250	130	120
2500	2x4	120-277V	3250	130	120
30W	2x2	120-277V	3900	130	120
3000	2x4	120-277V	3900	130	120
35W	2x2	120-277V	4550	130	120
3300	2x4	120-277V	4550	130	120
40W	2x4	120-277V	5200	130	60
50W	2x4	120-277V	6500	130	60



## **SENSOR SPEC**

Model	Туре	Mounting	Coverage	Input	Function	Programmable
SENSOR-BLE-7 (see page 7 for detail)	Microwave	up to 13FT	17FT radius	12V DC	Bluetooth Mesh On/Off/Dimming Motion Daylight Sensing	ALS Control Bluetooth Mobile App
SENSOR-ANT-7	Microwave	up to 12FT	17FT radius	10V DC	On/Off/Dimming Motion Daylight Sensing	REMOTE-RC100
CONTROL-LVFA (see page 6 for detail)	Fixture Controller	-	-	12V DC	Bluetooth Mesh On/Off/Dimming Scheduling	AVI-ON Bluetooth Mobile App

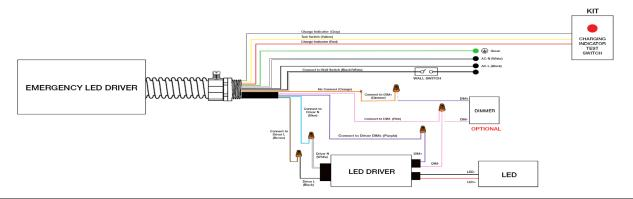




SENSOR-BLE-7 SENSOR-ANT-7 CONTROL-LVFA

## **EMB SPEC**

Model	Battery Capacity	Input	Output	Output Power	Operating Temp	Installation
EMB-H08170	90mins	100-347VAC	170VDC	8W	0°C ~ 50°C 32°F ~ 122°F	Factory or Field Install
EMB-H18170	90mins	100-347VAC	170VDC	18W	0°C ~ 50°C 32°F ~ 122°F	Factory or Field Install
EMB-H40170	90mins	100-347VAC	170VDC	40W	0°C ~ 50°C 32°F ~ 122°F	Factory or Field Install





### **CONTROL-LVFA SPEC**



Quick and easy validation of wiring and network

## Direct Connect™ Sensor Port

Simple and cost-effective addition to Avi-on sensors

## **Terminal Blocks & Mounting Tabs**

Faster, easier and lower cost installation eliminating connectors



**Internal Antenna** 

Improved performance and eliminates risk of accidentally cutting a hanging wire

#### **SPECIFICATIONS**

INPUT VOLTAGE: 12-24VDC

CURRENT: 15mA without a Sensor 19mA with a DC PIR Sensor

48mA with a DC Microwave Sensor

**0-10V DIMMING:** 12-24VDC

**SIZE:** 2.30in x 1.43in x 0.75in

(58.2mm x 36.4mm x 19mm)

MOUNTING: Removable mounting tabs

**WEIGHT:** 0.45 oz (16g)

**OPERATING TEMP:** -22°F to +158°F (-30°C to + 70°C)

RADIO FREQUENCY: 2.4GHz

WIRELESS STANDARD: BLE 4.2 with Mesh
POINT TO POINT RANGE\*: 80ft with obstructions
350ft unobstructed

SECURITY: AES 128-bit encryption for device to device

communication

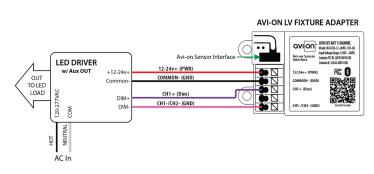
AES 256-bit encryption for device to cloud

communication

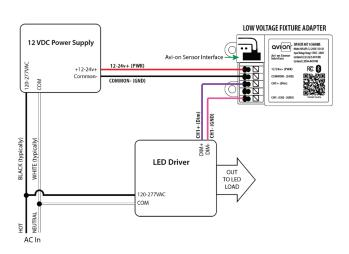
**WARRANTY:** 5 years; 10 years optional **REGULATORY:** 5 CC: 2AFZI-AVI1010 B

IC: 20544-AVI1010 B BQB: D031801, DID: 86303 UL 916, 2043 (Plenum Rated)

### WIRING DIAGRAM



Fixture adapter powered by LED driver auxiliary output



Fixture adapter connected to LED driver and using power supply

<sup>\*</sup>When communicating through the mesh, range is essentially unlimited (5000ft+)



## SENSOR-BLE-7 BLUETOOTH MICROWAVE SENSOR

Client: Project: Type: Quantity:

#### **FEATURE**

- Installation: Factory Install Integral to Fixture
- Commissioning: Wirelessly through ALS Control Mobile App (iOS / Android)
- Certification: DLC 5.1 Networked Lighting Control System
- **Control:** Hold time, High-Low setting, continuous Bi-level dimming, Code-compliant manual-on or auto-off capability
- Sensor: Motion (Occupancy/Vacancy/Manual)
- Room and Zone Control: Zoning and Grouping control, Scheduling



### **SPECIFICATIONS**

SENSOR TYPE: Microwave

WIRELESS STANDARDS: Bluetooth SIG Mesh INPUT VOLTAGE: 10-14VDC, >50mA

CONTROL OUTPUT: 0-10V

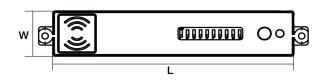
**OPERATING TEMP:**  $-40^{\circ}\text{F} \sim +158^{\circ}\text{F} (-40^{\circ}\text{C} \sim +70^{\circ}\text{C})$ 

**COMMISSIONING RANGE: 50FT** 

**BLUETOOTH RANGE:** Integral antenna up to 164FT

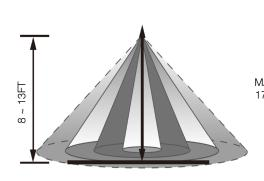
DETECTION ANGLE: 360°
MOUNTING HEIGHT: Up to 13FT
WARRANTY: 5 years
IP RATING: IP20

### **DIMENSIONS**

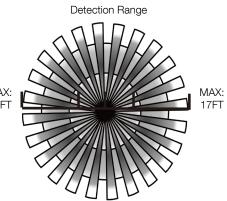


L	W
3.70"	0.73"
(94mm)	(18.5mm)

## **COVERAGE PATTERNS**



Height of Installation 8 ~13FT



Height of Installation 8FT

